

EmpresaComplex Needs Bed

Featuring Floorbed Technology





FAST

Our large warehouse and sophisticated fulfilment systems mean we can deliver with speed. This is supported by our online customer services, making it easy to track orders and re-order.

INTELLIGENT

Years of research and development have allowed us to find care solutions that are affordable, innovative and useful. Our products cover manual handling pressure care and patient safety.

CARE

We know our products inside and out and we want to share this knowledge ans expertise. We help our customers find the right cre solutions, as well as offering ongoing training, support and product maintenance.

Helping you deliver **exceptional clinical outcomes** and improved safety



Your choice of bed for complex needs doesn't have to be a compromise

Even with the diverse demands of clinical care, staff and resident safety, and efficiency – we've managed to bring these all together in the Empresa Complex Needs bed.



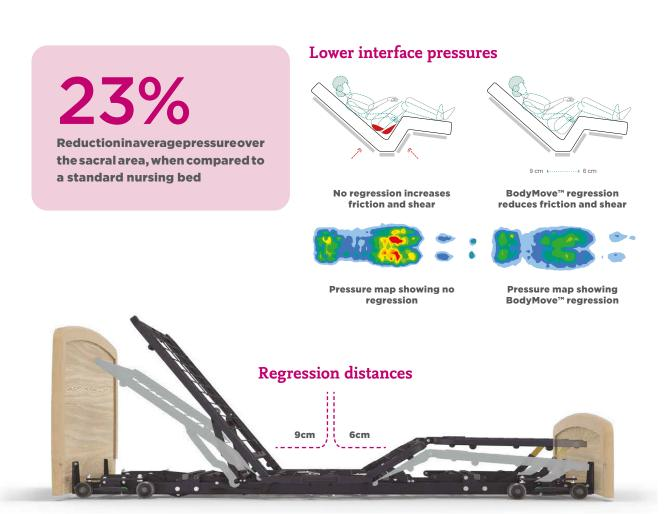


Your first line of defence in pressure area care



When moving from a supine to sitting position in bed, the body naturally lengthens. Empresa's BodyMoveTM autoregression feature accommodates this change, so not only does it help with pressure distribution and reduction of shear for enhanced wound care support, it improves comfort too.

Prolonged mechanical loading of soft tissues covering bony prominences, such as when an individual is in bed, may lead to degeneration of skeletal muscle tissue. Pressure redistribution and repositioning of an individual is undertaken to reduce the duration and magnitude of pressure over vulnerable areas of the body.5







Ergonomic handling

Pre-programmed "one-touch care"

Easy positioning of residents at one touch of a button, helps negate the need for lifting and saves staff time and effort. Comfortable to hold handset, accessible from anywhere around the bed.

800mm bed height

Full height adjustment for caregiver safety and aiding the delivery of high quality care to residents.



FULL NURSING HEIGHT



CARE POSITION

COMFORT POSITION





Lockout feature

Prevents unauthorised and inadvertent use of the handset.

Auto safety-stop

Inhibits bed from being lowered below 200 mm, without caregiver action.



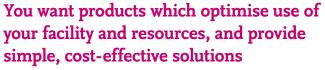
Adjustable side rails

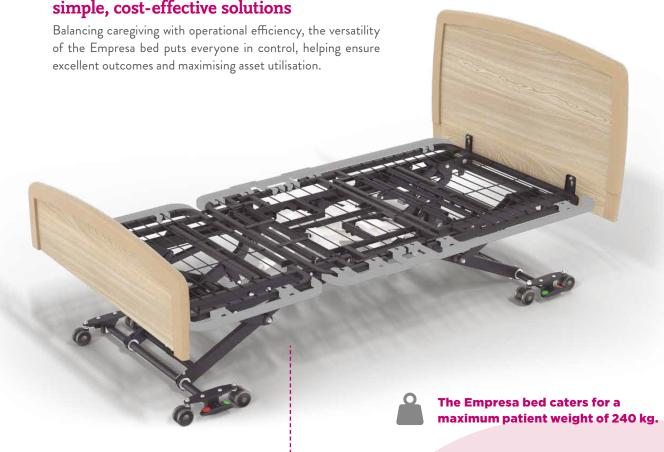
Side rails drop to below the height of the mattress making for effortless transfers.





Right product, right time, right place







Expandable width and length

Having the option to adjust the length and width of the Empresa bed, together with a wide range of universal accessories means you can utilise assets fully, with less risk of downtime, even when the profile of your residents changes.



Raises vertically

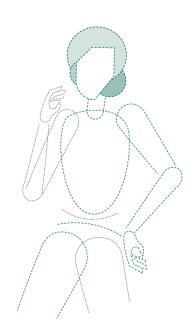
Uses a vertical lift mechanism to raise the bed, reducing space demands and helping prevent damage to walls.

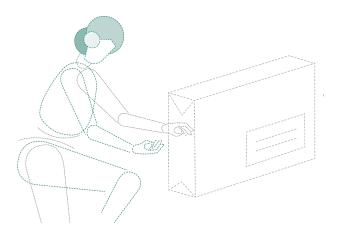




Simplified decision making

The Empresa bed enables you to standardise on bed choice, helping to streamline procurement, reduce training needs and future-proof your requirements.





Support from start to finish

Working as part of your team, we will help capture your requirements and refine your specification. And our complete turnkey service and dedicated project management team will make implementation smooth and easy.



Available in





VINYL IN NIGHT SKY

LISSA OAK



Accessories





BE-8246



Technical specification

······	•••••	
OVERALL DIMENSIONS	1015 mm width x 2090 mm length	
MATTRESS SIZE STANDARD WIDTH	900 mm width x 2000 mm length	
MATTRESS SIZE WITH WIDTH EXTENSION	1050 mm width x 2000 mm length	
MATTRESS SIZE WITH LENGTH EXTENSION	2200 mm length	
MATTRESS PLATFORM HEIGHT	100 mm to 800 mm	
UNISAFE BRAKING SYSTEM	2 sets of brakes, each secure 4 castors	
8 CASTORS	4 lockable castors; 4 castors to aid manoeuvrability	
CASTOR DIAMETER	63 mm	
MAXIMUM LIFTING POLE LOAD	75 kg (12 st)	
AUTO REGRESSION	BodyMove technology	
BACKREST MAX. ANGLE	70 degrees	
LEGREST MAX. ANGLE	36 degrees	
TREDELENBURG FUNCTION	12 degrees	
LIQUID INGRESS PROTECTION	IPX6	
SAFE WORKING LOAD	275 kg (43 st)	
MAX. PATIENT WEIGHT	240 kg (38 st)	
BED WEIGHT	120 kg (19 st)	
WARRANTY	Frame: 10 years Electric/parts: 3 years	



We have multiple sizes avaliable

SIZE	DIMENSIONS	STYLE	CODE
SINGLE	90X200cm	Padded Vinyl, Night Sky	BD-4000-KS-D.02
KING SINGLE	107X200cm	Padded Vinyl, Night Sky	BD-4000-KS-D.01
LONG SINGLE	90X220cm	Padded Vinyl, Night Sky	BD-4000-KS-D.03
LONG KING SINGLE	107X220cm	Padded Vinyl, Night Sky	BD-4000-KS-D.04
SINGLE	90X200cm	Arc Timber	BD-4000-KS-D.05
KING SINGLE	107X200cm	Arc Timber	BD-4000-KS-D.07
LONG SINGLE	90X220cm	Arc Timber	BD-4000-KS-D.06
LONG KING SINGLE	107X220cm	Arc Timber	BD-4000-KS-D.08

Get in contact with the Highgate Healthcare team

Highgate Healthcare
1300 350 350
2 Selgar Avenue Tonsley SA 5042
highgatehealthcare.com.au



NOTES



Through our innovative, quality products, exceptional service and ingrained knowledge and expertise of the healthcare industry, Highgate Healthcare has been raising the standard of living in aged care, hospital, disability and rehabilitation facilities in Australia for over 30 years.



Highgate Healthcare
1300 350 350
2 Selgar Avenue Tonsley SA 5042
highgatehealthcare.com.au

